

AirMax4GW 4G LTE + WiFi Outdoor Gateway

Solution System Integrator

WHITE PAPER



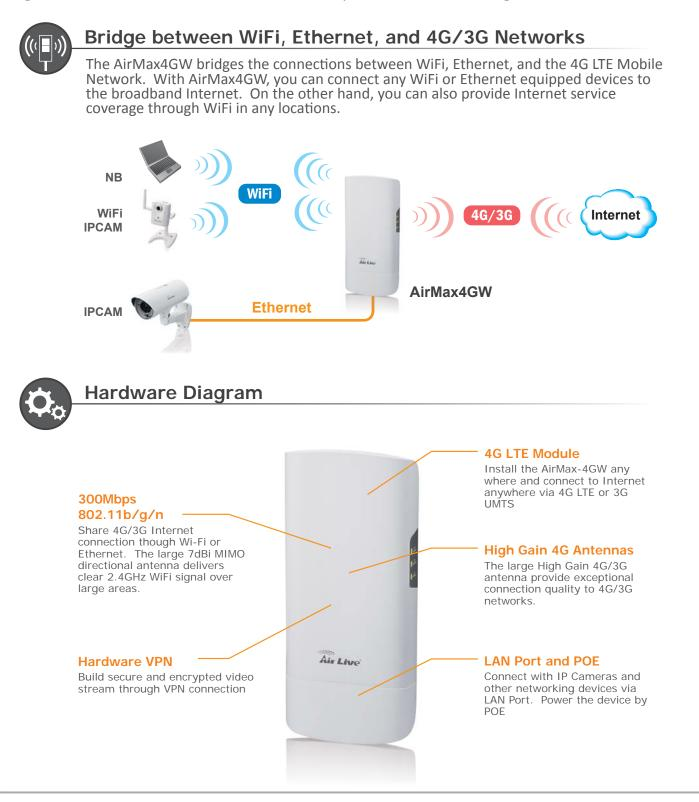
OvisLink Corp. www.airlive.com





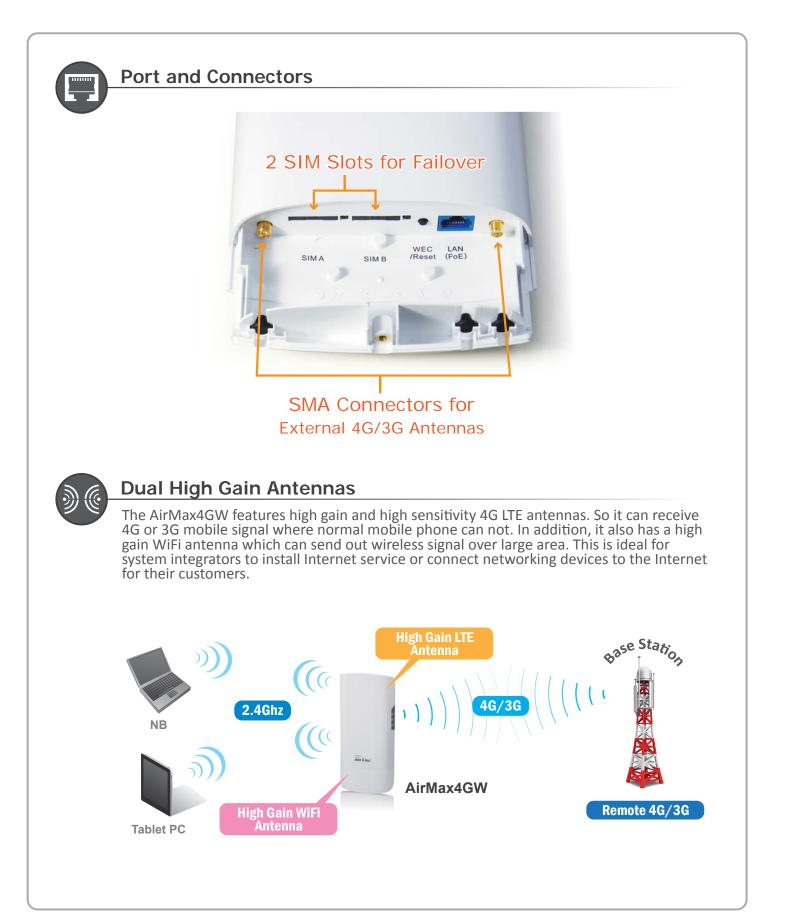
Hardware Specification

The AirMax4GW is a standalone 4G LTE outdoor gateway that can distribute 4G or 3G Internet signal through WiFi or Ethernet connections. It is equipped with high gain LTE and WiFi antennas for better reception and transmitting distance.




















Application Environments



Remote IPCAM Installations

If you want to install IP cameras in remote locations or in places where it is difficult to get Internet connections, the AirMax4GW is your best solution. AirMax4GW connects the IP cameras to remote recording server and let users do video live view anywhere from Internet. It can do so very securely using the built-in VPN function.





Internet Service for Events

When there is Internet service need for outdoor events such as outdoor concerts, camping, sports event, flea market, business summit, and fairs; the AirMax4GW is the perfect solution for quick deployment. Its powerful and sensitive antennas can receive 4G/3G signal far better than mobile phones and deliver the WiFi over large area.









Parks, Camping Site, and Golf Course

System Integrations often receive requests for WiFI internet in locations where wires are either prohibited or expensive to deploy. The AirMax4GW is the only solution to satisfy these requirements.







Software Functions

The AirMax4GW has critical software featues that are important for WISP applications.



Powerful Wireless Functions

The AirMax4GW features Virtual AP functions for up to 8 SSIDs. Each virtual APs can have different encryption scheme, maximum number of users, and availability schedule. It allows the system integrations to configure the wireless exactly to meet their customer's requirement.



0.0.0.0

Save Undo

1812

RADIUS Server IP

RADIUS Server Port

RADIUS Shared Key

RADIUS Server

Encryption





@

Policy Based Bandwidth QoS Firewall

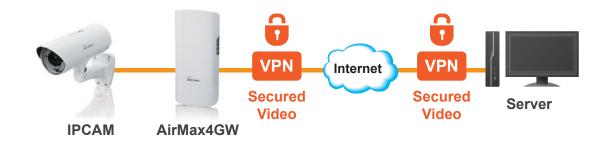
AirMax4GW's enterprise class firewall let administrators control the user's access exactly as needed. You can define the bandwidth and QoS for each device and user to guarantee or limit the bandwidth. You can limit access to certain website or ban certain P2P application from running.

Air Live		Www.airlive.com AirMax4GW 4G LTE Outdoor Gateway with WiFi English • Logout
Wizard	Configuration Rule-based QoS	
Status	System Resource Configuration	[Help]
	ltem	Setting
Basic Network	Total Priority Queues of All WANs	6
Advanced Network	WAN Interface	WAN-1 •
Firewall	WAN Interface Resource	
O QoS & BWM	ltem	Setting
VPN	Bandwidth of Upstream	150 Mbps T
Redundancy	Bandwidth of Downstream	150 Mbps 🔻
System Management	Total Connection Sessions	30000
Certificate		Save Undo
Applications		
System		



Secured VPN Connection

The AirMax4GW's VPN function provide secure video transmission over VPN encryption. Therefore, you do not need to worry about leaking sensitive information and keep live video image from prying eyes. Administrators has the choice of using IPsec, PPTP, L2TP, or GRE protocols for encryption.



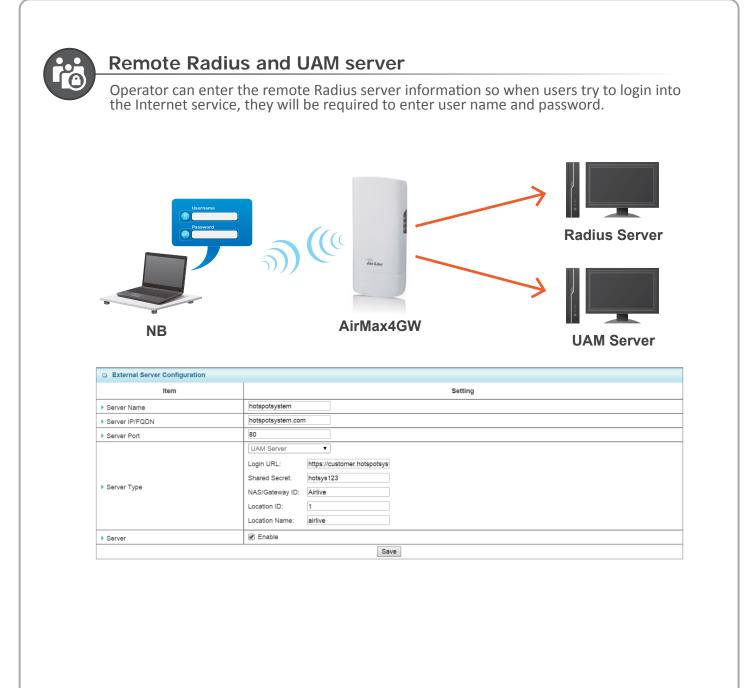




Air Live			AirMax4GW	4G LTE Outdo	(www.airlive.com or Gateway with Will English
Wizard	Configuration	PPTP L2TP GRE			
	Configuration				[Help]
Status	ltem		Setting		
Basic Network	▶ IPSec	Enable	Antonio (A. Franka		
	▶ NetBIOS over IPSec	Enable			
Advanced Network	NAT Traversal	Enable			
Firewall	Max. Concurrent IPSec Tunnels	32			
QoS & BWM	Tunnel List & Status	Add Delete Refresh			
VPN Redundancy	ID Interface Tunnel Scenario	Tunnel Remote Address	Gateway	Status	Enable Actions
System Management	Stenaro	· · · · · · · · · · · · · · · · · · ·			
Certificate		Sav	B		
Applications					
page where pro	tal function will re- vider can show the	direct wireless use eir service informa	ers to a speci ation and rec	fic remo Juest use	te landing v ers to enter
The captive Por	tal function will re- vider can show the	direct wireless use eir service informa	ers to a speciation and rec	Air Live Celectron of the second Address of	ers to enter
The captive Porpage where prologin informatic	tal function will revider can show the	eir service informa	ers to a speciation and rec	Air Live Celectron of the second Address of	ers to enter
The captive Porpage where prologin information	tal function will revider can show the	eir service informa	ers to a speciation and rec	Air Live Celectron of the second Address of	ers to enter
The captive Por page where pro login information	tal function will re- vider can show the on.	eir service informa	ation and rec	Air Live Celectron of the second Address of	ers to enter
The captive Por page where pro login information	tal function will re- vider can show the on.	eir service informa	ation and rec	Air Live Celectron of the second Address of	ers to enter
The captive Por page where pro login information	tal function will re- vider can show the on.	eir service informa	ation and rec	Air Live Celectron of the second Address of	ers to enter
The captive Por page where pro login information	tal function will re- vider can show the on.	eir service informa AirMax4GW	ation and rec	Air Live Celectron of the second Address of	ers to enter











Versatile Management

The AirMax4GW can be managed via Web, TR069, SNMP, and CLI commands. It provides the WISP operators their prefered way for managing the device.



Air Live		(www.airlive.con AirMax4GW 4G LTE Outdoor Gateway with Wife
		English 🔻 🛃 Logou
Wizard	TR-069 SNMP Telnet	vith CLI VPnP
Status	Configuration	[Help]
Status	ltem	Setting
Basic Network	> TR-069	Enable
	▶ Interface	WAN-1 T
Advanced Network	ACS URL	
Firewall	ACS UserName	
OoS & BWM	ACS Password	
/PN	ConnectionRequest Port	8099
Redundancy	ConnectionRequest UserName	
System Management	ConnectionRequest Password	
Certificate	▶ Inform	Enable Interval 900
		Save Undo
Applications		
System		
	Letter and the second s	



SMS



SMS Short Message

The AirMax4GW allow the administrators to send basic commands and get status via SMS message. Therefore, the operators do not need to know the device's IP address and still able to do simple managements and check status with the AirMax4GW.



ir Live'			AirMax4	4GW 4G LTE Q	utdoor Gateway v	irlive.co with Wi Logo
Wizard	SMS USSD Netwo	ork Scan 🔹 🕨 Remote Manag	ement			
Status	Configuration					
	ltem		Settin	g		
Basic Network	Physical Interface	3G/4G-1 🔻				
Advanced Network	▶ SMS	SIM Status: SIM_A				
Advanced Network	 SMS Storage 	SIM Card Only 🔻				
Applications	Alert Rule List	Add Delete				
bile Applications	ID From Phone Number	Alert Approach	Destination	Enable	Actions	
otive Portal	SMS Summary	New SMS SMS Inbox				
System	ltem		Settin	g		
	Unread SMS	0				
	Received SMS	13				
	Remaining SMS	17				
			Save Refresh			





You can limit to accept SMS message commands only from specific phone numbers for security.

Management Settings	
Item	Setting
Remote Management via SMS	Enable Disable
Delete SMS for Remote Management	Enable Disable
Security Key	
Command Settings	
Item	Setting
Status	Enable Disable
Connect	Enable Disable
▶ Disconnect	💿 Enable 💿 Disable
▶ Reconnect	Enable Disable
▶ Reboot	Enable Disable
Notification Settings	
Item	Setting
▶ WAN Link Up	Enable Disable
WAN Link Down	Enable Disable
Access Control List	
Item	Setting
Access Control	Enable Disable
Phone 1	Management Notification
Phone 2	Management Notification
Phone 3	Management Notification
> Phone 4	Management Notification
Phone 5	Management Notification
	Save Undo Reboot

OvisLink Corp. www.airlive.com